

WESTERN BALKANS ROAMING REPORT 2022



RegionalCooperationCouncil



Co-funded by the European Union

good.better.regional.

Title: Western Balkans Roaming Report 2022 Publisher: Regional Cooperation Council Trg Bosne i Hercegovine 1/V, 71000 Sarajevo Bosnia and Herzegovina Tel: +387 33 561 700; Fax: +387 33 561 701 E-mail: rcc@rcc.int Website: www.rcc.int

Author: Milan Srzentic Editor: Pranvera Kastrati, RCC Consulting Editor: Milena Jocic Tanaskovic, RCC

Design & Layout: Samir Dedic

2022

©RCC2022 All rights reserved. The content of this publication may be used for non-commercial purposes, with the appropriate credit attributed to the RCC.

Disclaimer: Responsibility for the content, the views, interpretations and conditions expressed herein rests solely with the author(s) and can in no way be taken to reflect the views of the Regional Cooperation Council (RCC) or of its participants, partners or donors.

TABLE OF CONTENTS

INTRODUCTION	4
ABSTRACT	5
I ROAMING USERS AND SERVICE CONSUMPTION IN 2021	6
1.1. ROAMING USERS	б
1.2. ROAMING VOICE CONSUMPTION	8
1.2.1. OUTGOING VOICE	8
1.2.2. INCOMING VOICE	
1.3. ROAMING SMS USAGE	
1.4. ROAMING DATA USAGE	
1.5. EEA COUNTRIES WITH THE HIGHEST SHARE OF ROAMING TRAFFIC WITH THE WB	
II RETAIL ROAMING REVENUES PER UNIT	19
2.1. RETAIL ROAMING VOICE REVENUES	
2.1.1. OUTGOING VOICE	
2.1.2. INCOMING VOICE	
2.2. RETAIL ROAMING SMS REVENUES	
2.3. RETAIL ROAMING DATA REVENUES	23
III WHOLESALE ROAMING REVENUES PER UNIT	25
3.1. WHOLESALE ROAMING VOICE REVENUES	25
3.2. WHOLESALE ROAMING SMS REVENUES	26
3.3. WHOLESALE ROAMING DATA REVENUES	
IV WHOLESALE ROAMING COSTS AND MOBILE TERMINATION RATES	
4.1. WHOLESALE ROAMING VOICE COSTS	29
4.2. WHOLESALE ROAMING SMS COSTS	
4.3. WHOLESALE ROAMING DATA COSTS	
4.4. MOBILE TERMINATION RATES	
CONCLUSIONS	

3

INTRODUCTION

Western Balkans (WB) Roaming Report, prepared by Regional Cooperation Council (RCC), presents the results of the data analyses on international roaming services delivered by regulatory authorities of Albania, Bosnia and Herzegovina, Kosovo^{*}, Montenegro, North Macedonia and Serbia. The reporting period is the full year 2021 and this is the 2nd roaming report prepared by RCC, following the one that covered the 2019-2020 period. The data collection process began in April 2022 and was completed in July 2022. WB regulators collected data from operators providing the majority of requested data and information. RCC assumes no responsibility for the completeness and/or accuracy of the data provided.

The Report aims to provide information about the consumption and price developments of the roaming services in the region, thus supporting WB economies in the efficient monitoring of Regional Roaming Agreement (RRA) implementation. According to RRA, full abolition of roaming surcharges was introduced as at 1 July 2021 and this report comprehends the first analytic assessments of the impact of Roam-Like-At-Home (RLAH) regime.

RRA represents one of the most important achievements of the Digital Agenda for the WB and overall regional cooperation within the Multi-annual Action Plan for a Regional Economic Area (MAP REA) in the Western Balkans and Common Regional Market (CRM) initiatives. It is also considered as a very important step towards harmonisation with the current European Union (EU) roaming regulatory framework and launching the next phase of the CRM 2021-2024 Action Plan - reduction of roaming prices between the WB region and the EU.

In order to determine key challenges and priority objectives in the process of reducing roaming prices between WB and EU, all important findings and trends in roaming users' patterns, traffic volumes, and costs of international roaming services between WB and EU operators have been assessed, analysed and presented herein.

The first chapter includes information on roaming users in the WB region and the European Economic Area (EEA)¹ in 2021, followed by an analysis of the service usage patterns. Chapter II focuses on retail roaming revenues per unit, followed by information on wholesale roaming revenues and costs per unit in Chapter III and IV, respectively.

.

^{• • • • •}

^{*} This designation is without prejudice to positions on status, and is in line with UNSCR 1244/1999 and the ICJ Opinion on the Kosovo declaration of independence

¹ EEA consists of EU Member States, Iceland, Liechtenstein and Norway. WB-EEA roaming data are covered by this report in order to align the span of the reporting with BEREC questionnaires.

ABSTRACT

The introduction of RLAH regime from 1 July 2021 resulted in significant increase in consumption/user of all roaming services in the region, thus confirming the high price sensitivity of WB roamers. In H2 2021 vs. H1 2021 call duration/user increased in all of the WB economies, from 45% in Kosovo* to as much as 237% in Serbia. Data consumption/user has increased even more, from 62% in Albania up to 459% in Serbia.

The average duration of outgoing call/user made while roaming in the region in 2021 was approximately 8 times higher than the number of minutes made by WB roamer while roaming in the EEA footprint. Also, the average consumption of data services by a WB roamer in the region in 2021 was about 7 times higher than the amount of consumed data traffic while roaming across the EEA. Customers from Montenegro were the heaviest users of roaming services under the umbrella of RRA, while the highest consumption/ user of roaming services in the EEA, among the WB economies, was registered in Albania.

69% of the total amount of voice traffic that WB users generated while roaming in the EEA in 2021 was made in only 6 EEA countries and 71% of total data traffic was used in 7 EU Member States. The highest outbound roaming usage was registered in Greece, Germany, Italy and Croatia. In inbound segment, roaming users from only 5 EEA countries generated 71% of total EEA inbound voice roaming traffic and 76% of data traffic in the WB region in 2021. The highest usage was generated by the visitors from Austria, Germany and Denmark.

The difference in average wholesale revenues/units generated by providing roaming services to operators from the EEA and those from other WB economies was not as big as in case of retail revenues. The average wholesale revenue of voice calls made was 8 €cents/min for EEA vs. 3 €cents/min for WB operators; in messaging 1.6 €cents/SMS vs. 0.5 €cents/SMS; in data segment 4.3 €/GB for the EEA vs. 1.2 €/GB for the regional operators.

The gap between the wholesale cost/unit paid by WB operators for roaming services in the EEA and in the other WB economies in 2021 is smaller in SMS and data segment than in the voice (due to high international mobile termination rates between the WB and EEA). The average wholesale cost for voice calls made while roaming in the EEA was 27 €cents/min vs. 3 €cents/min paid to the WB wholesale roaming partners; average wholesale SMS cost in the EEA was 1.2 €cents/SMS vs. 0.8 €cents/SMS; average data wholesale fee in the EEA was 5.4 €/GB vs. 1.9 €/GB in the WB region.

In the observed period, the regulated maximum MTR for roaming calls originated and terminated in the WB region was set at 0.016 €/min from 1 July 2021. Reported average mobile termination rate for roaming calls, charged to EEA operators by WB operators in 2021, ranged from 0.258 €/min in Montenegro to 0.33 €/min in Kosovo*.

6

I ROAMING USERS AND SERVICE CONSUMPTION IN 2021

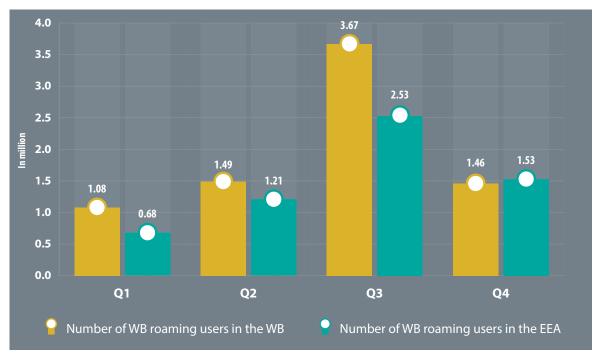
MAIN FINDINGS

- The introduction of RLAH regime from 1 July 2021 resulted in significant increase in the average consumption/user of all roaming services in the region, confirming the high price sensitivity of WB roamers.
- WB users, while roaming in the region, significantly increased the usage of voice and data services in H2 2021 compared to the first half of the year in all of the economies except Montenegro. Call duration/user increased from 45% in Kosovo* to as much as 237% in Serbia. Data consumption/user was higher from 62% in Albania up to 459% in Serbia.
- The average number of minutes of outgoing calls made by a WB user while roaming in the region in 2021 was approximately 8 times higher than the number of minutes/WB user roaming across the EEA footprint. In Q4 that ratio increased to as much as 11:1.
- Similarly, the average consumption of data services by a WB user while roaming in the region in 2021 was about 7 times higher than the amount of consumed data traffic/user in the EEA.
- The heaviest users of roaming services within the WB region are customers from Montenegro, while highest consumption of roaming services in the EEA per user comes from Albania.
- The most important EEA outbound roaming destinations for WB users are Croatia, Germany, Greece and Italy. The highest inbound usage of roaming services from EEA is registered by the visitors from Austria, Denmark and Germany.

1.1. ROAMING USERS

During the first three quarters of 2021, the number of roaming users from the WB that used roaming services within the WB region was significantly higher than those roaming in the EEA. The biggest difference, of 45%, was recorded during the summer season².

2 Number of roaming users - different users that used roaming services at least once in the concerned quarter





The number of WB users that have been roaming in the region was higher in all of the WB economies, except in Albania and Bosnia and Herzegovina where roamers in the EEA prevailed. In absolute terms, the highest number of roamers in both segments came from Serbia, while proportionally to the number of subscribers the most represented were the roamers from Kosovo^{*}.

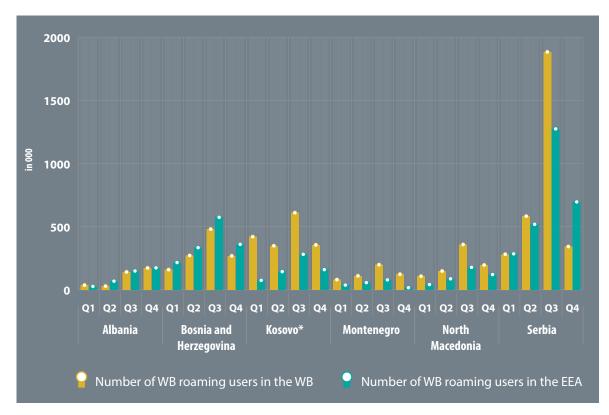


Figure 2 – WB roaming users in the WB and EEA in 2021

1.2. ROAMING VOICE CONSUMPTION

1.2.1. OUTGOING VOICE

Roaming users from the WB made a total of 143 million minutes of outgoing calls while using roaming services in the WB region in 2021, representing about 50% annual growth if compared to 96 million and 94 million in 2019 and 2020, respectively.

Roaming users from the WB region made a total of 13 million minutes of outgoing calls while using roaming services in the EEA in 2021. This is 19% higher than in the 2020 pandemic year, but still significantly lagging behind the voice volumes from 2019 (41% less).



Figure 3 – Total number of outgoing roaming voice minutes in the WB and the EEA in 2021

During the first three quarters of 2021, the average consumption of outgoing voice calls per WB roaming user was about 7 times higher when roaming in the region than in the EEA. In Q4, after RLAH was introduced, this difference even increased (up to the ratio 11:1). This implies high price sensitivity of WB customers.

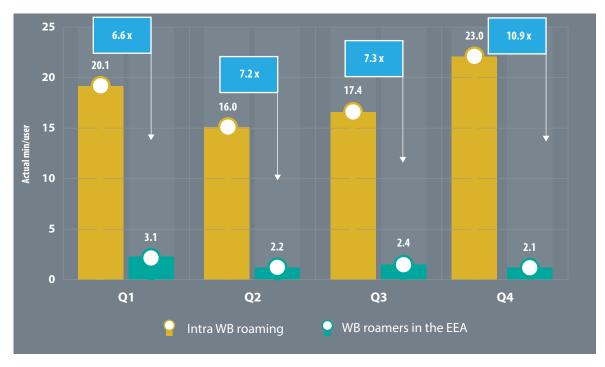


Figure 4 – Number of outgoing voice minutes/WB roaming user in the WB and EEA in 2021

Absolutely the highest number of outgoing voice minutes per WB user roaming in the region in 2021 was made by roaming users from Montenegro. The comparison between the consumption of voice services/ roamer in H1 and H2 2021 in the WB region reflects the positive impact of introducing RLAH from 1st July in all of the WB economies (except Montenegro). The highest increase in the usage has been noted in the behaviour of customers from Serbia and North Macedonia (237% and 195% increase in average number of minutes/users in H2 vs. H1 2021).

Albanian roamers had the highest average consumption of outgoing voice services in the EEA among all of WB economies. In all other economies, except in North Macedonia in H1, the duration of calls made per WB user is significantly higher while roaming in the WB region than in the EEA footprint.

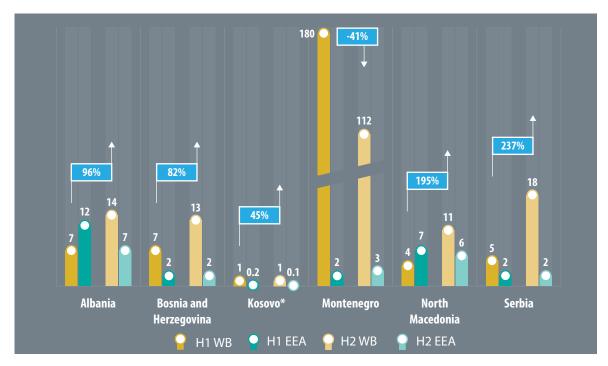
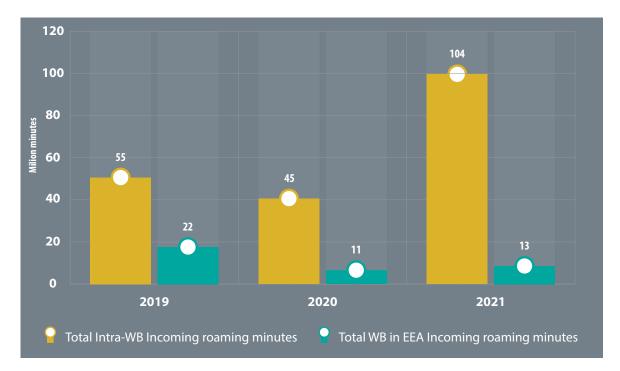


Figure 5 - Outgoing minutes/WB roaming user in the WB and the EEA in H1&H2 2021

1.2.2. INCOMING VOICE

The total number of minutes of incoming calls received by WB users while roaming in the WB region was 104 million minutes, which represents huge increase compared to 55 million minutes in 2019 and 45 million minutes in 2020.

The total number of minutes of incoming calls received by roaming users while roaming in the EEA was 13 million minutes. This is 14% higher than in 2020 pandemic year, but still 41% below the 2019 volumes.





During the first two quarters of 2021, the average consumption of incoming voice calls per WB roaming user was about 4 times higher when roaming in the region than in the EEA. In Q3 & Q4, after RLAH was introduced, this difference increased additionally (up to the ratio 8.4:1).



Figure 7 – Number of incoming voice minutes/WB roaming user in the WB and EEA in 2021

Absolutely the highest number of incoming voice minutes per roaming user in the WB region in 2021 was received by roaming users from Montenegro. The comparison between the duration of calls received/ roamer in the WB region in H1 and H2 2021 reflects the positive impact of introducing RLAH from 1st July in all of the economies except Montenegro. The highest increase in usage is noted in case of customers from Serbia and North Macedonia (173% and 151%, respectively).

Albanian roamers had the highest average consumption of incoming voice services in the EEA among all of WB economies. In all other economies, the duration of calls received per roamer in the WB region is significantly higher while roaming in the region than across the EEA networks.

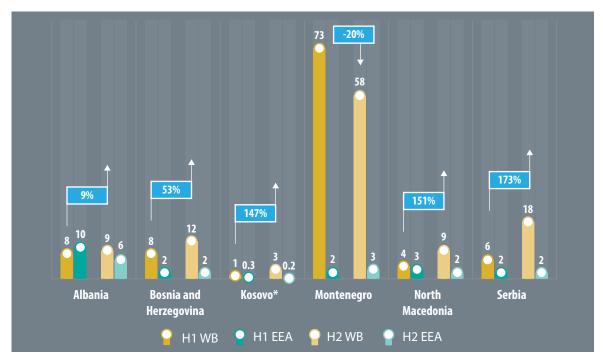


Figure 8 - Incoming minutes/WB roaming user in the WB and the EEA in H1&H2 2021

1.3. ROAMING SMS USAGE

WB mobile users sent 34 million SMSs in 2021 while roaming in the WB region and 13 million while using roaming services in the EEA. SMS traffic in the WB region doubled compared to the previous year, exceeding 2019 volumes as well. SMS traffic in the EEA in 2021 was at 40% of 2019 volumes.



Figure 9 – Total outgoing SMS roaming traffic in the WB and the EEA in 2021

The difference between the number of SMSs/WB user sent while roaming in the WB region and in the EEA increased during the year, especially after RLAH introduction. This confirms high price sensitivity of WB customers even in the SMS segment.



Figure 10 – Number of SMS sent/WB roaming user in the WB and the EEA in 2021

The comparison between the average usage of SMS per WB roaming user in H1 and H2 2021 in the WB region implies consumption growth at the regional level after the introduction of RLAH, driven mainly by the significant increase of usage in Serbia. Highest traffic per user was generated by roamers from Montenegro and Serbia.



Figure 11 - SMS traffic per roaming user in intra WB roaming in H1&H2 2021



1.4. ROAMING DATA USAGE

WB users generated 3.4 million GB of data traffic while roaming in the WB region in 2021, thus increasing total consumption on year-over-year basis by 45% and more than doubling the 2019 volumes. Data roaming service consumptions while roaming in the EEA reached 427 000 GB in 2021 and that is 2.6 times higher than in the 2020 pandemic year and 40% above the 2019 level.



Figure 12 - Total data roaming traffic in the WB and the EEA in 2021

The difference of data usage per WB user while roaming in the WB region and in the EEA has been varying between 5.5 and 7 times throughout the year.

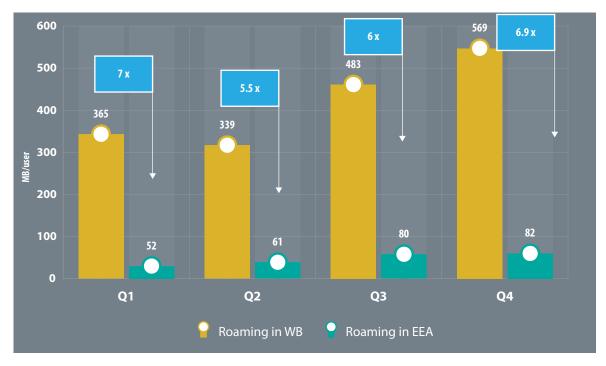


Figure 13 - Data traffic per WB roaming user in the WB and the EEA in 2021

Absolutely the highest volume of data traffic/WB user roaming in the region in 2021 was generated by roaming users from Montenegro. The comparison between the consumption of data services/WB roamer in the WB region in H1 and H2 2021 reflects high impact of introducing RLAH from 1st July. The highest impact is noted in the behaviour of customers from Serbia and North Macedonia (459% and 294% increase in average consumption of MB/user, respectively).

Albanian roamers, followed by the users from North Macedonia, had the highest average consumption of data services in the EEA among all of WB economies.

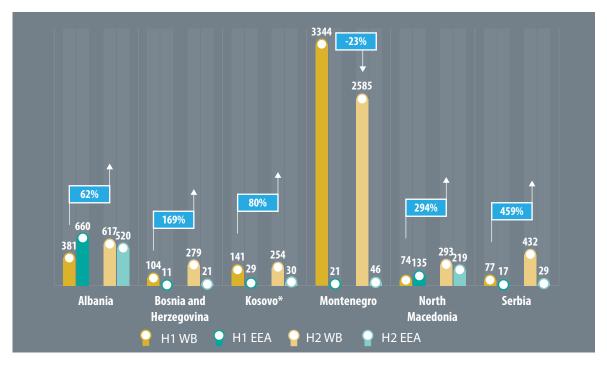


Figure 14 - MB/user in the WB and the EEA in H1&H2 2021

1.5. EEA COUNTRIES WITH THE HIGHEST SHARE OF ROAMING TRAFFIC WITH THE WB

Roaming users from the WB region produced 69% of the total outgoing roaming voice traffic in the EEA in only 6 EEA countries in 2021. The highest usage is registered in Greece, Croatia and Germany. The increase of share in Greece in 2021 was driven by significant reduction of retail roaming charges by Serbian operators.



Figure 15 - Top EEA countries (outbound voice traffic) in 2021

Roaming users from the WB region produced 71% of the total outgoing roaming data traffic in the EEA in only 7 countries in 2021. The highest usage is registered in Greece, Germany and Italy.

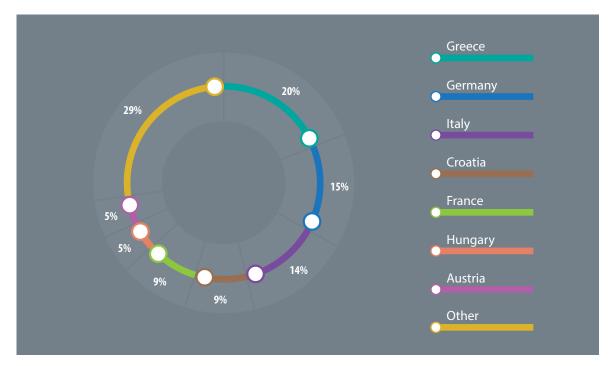


Figure 16 - Top EEA countries (outbound data traffic) in 2021

While using voice services in the WB region roaming users from the EEA generated 60 million minutes of inbound traffic in 2021, comparing to 66 million minutes in 2019 and 45 million minutes in 2020.

Roaming users from only 6 EEA countries generated 72% of total EEA inbound voice roaming traffic in the WB region in 2021. The highest usage was generated by the roamers from Austria, followed by Germany.

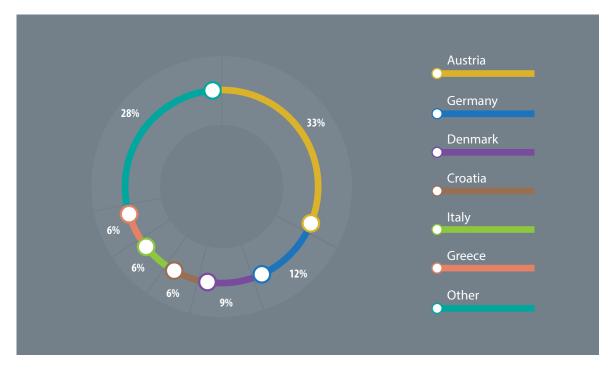


Figure 17 - Top EEA countries (inbound voice traffic) in 2021

While using data services in the WB region roaming users from the EEA produced 1330 TB of inbound data traffic in 2021, comparing to 833 TB in 2019 and 499 TB in 2020.

Roaming users from 6 EEA countries generated 74% of total EEA inbound data roaming traffic in the WB region in 2021. The highest usage was generated by the roamers from Austria, Denmark and Germany.

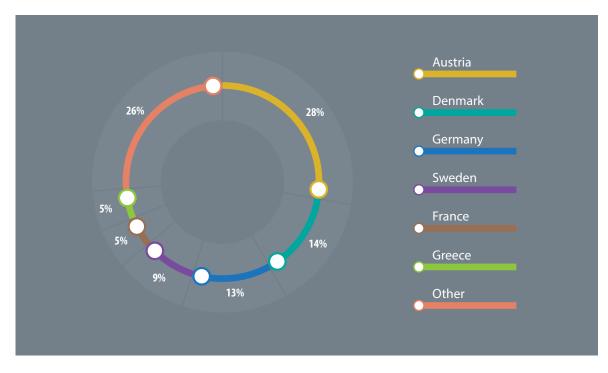


Figure 18 - Top EEA countries (inbound data traffic) in 2021

II RETAIL ROAMING REVENUES PER UNIT

MAIN FINDINGS

- Under the umbrella of RRA, in 2019-2021 period, the average retail revenue/min of outgoing roaming calls in the region decreased in the range from 15% (Bosnia and Herzegovina) up to 94% (North Macedonia); for incoming calls 73% and for SMS 80%, on average. The average actual revenue/GB of roaming data traffic decreased between 56% (Serbia) and 95% (North Macedonia) in 3-year period.
- The average retail revenue/minute in 2021 was 28 times higher for outgoing roaming voice calls realised in the EEA compared to the revenues/minute of calls generated while roaming within the WB region. For incoming calls, SMS and data services, the magnitude of this difference is 46, 11 and 15 times, respectively.
- The lowest actual revenues/unit for all roaming services in the region are registered in Montenegro, while Albanian mobile operators have the lowest revenues/unit for roaming in the EEA.

2.1. RETAIL ROAMING VOICE REVENUES

2.1.1. OUTGOING VOICE

The average retail roaming revenue/minute of outgoing calls made within the WB region in 2021 slightly increased vs. 2020 (driven by an increase in Montenegro which generates more than half of the regional traffic), but decreased by 29% compared to 2019. The largest price drop over the 3-year horizon (2019-2021), in percentage, was registered in North Macedonia (94%) and Kosovo* (91%)³. Revenues/minute in Bosnia and Herzegovina are notably higher than in other WB economies.



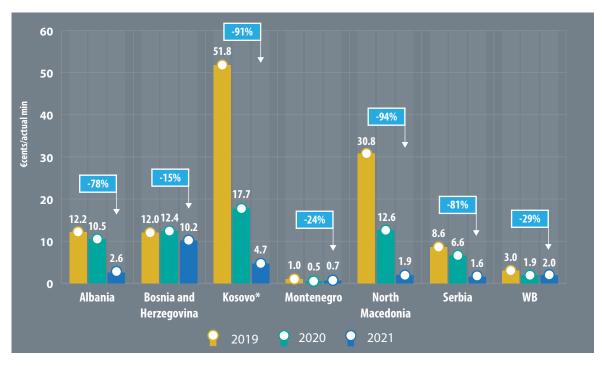


Figure 19 - Retail roaming revenue per minute of outgoing calls in the WB

Retail revenues/ minute of outgoing calls while roaming in the EEA stayed high and stable during the last 3 years, yielding the 2021 regional average as much as 28 times higher than for the same service while roaming in the region. By far the lowest retail revenues/minute of outgoing roaming calls in the EEA are in Albania, and the highest in Kosovo*. Bosnia and Herzegovina, Kosovo* and Montenegro have even increased the retail roaming revenue/minute compared to the previous year.

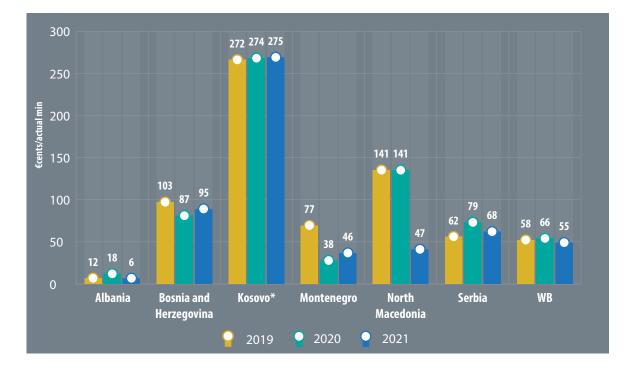


Figure 20 - Retail roaming revenue per minute of outgoing calls in the EEA

20

2.1.2. INCOMING VOICE

The average retail revenue/minute of incoming calls received while roaming within the WB region further decreased in all of the economies in 2021, thus registering a 73% drop over the 3-year horizon (2019-2021) at the regional level. The largest price drop was evidenced in Kosovo*, North Macedonia and Serbia (all above 90%).

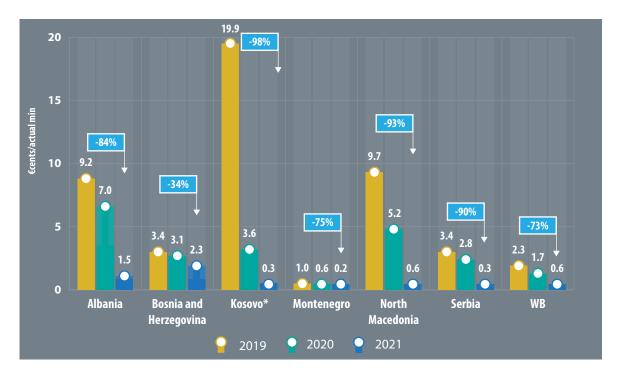


Figure 21 - Retail roaming revenue/minute of incoming calls in the WB

Retail revenue/minute of incoming calls received while roaming in the EEA remained high and stable during the last 3 years, with the 2021 regional average as much as 46 times higher than for the same service while roaming within the WB region. As in the case of outgoing calls, by far the lowest retail revenues per minute of incoming roaming calls while roaming in the EEA are still in Albania, and the highest in Kosovo*.

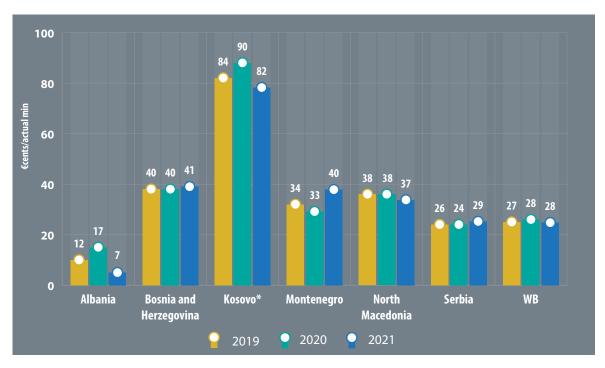


Figure 22 - Retail roaming revenue per minute of incoming calls in the EEA

2.2. RETAIL ROAMING SMS REVENUES

The average retail revenue/SMS sent while roaming within the WB region further decreased in all of the economies in 2021, thus registering a 63% drop over the 3-year horizon (2019-2021) at the regional level. The biggest price drops, percentage wise, were evidenced in Albania and Serbia, while the sharpest price decrease in absolute terms was reported in Kosovo*. Reported revenues/SMS in Kosovo* and Bosnia and Herzegovina are notably higher than in the other WB economies.

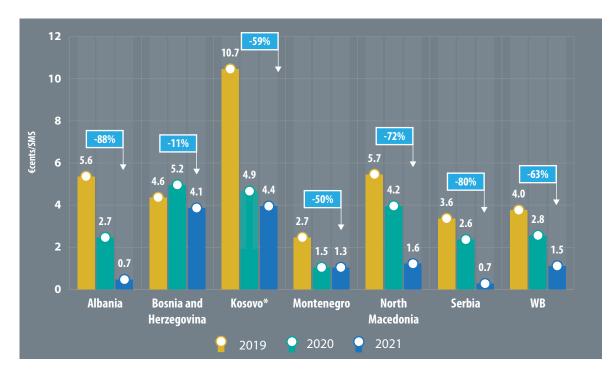


Figure 23 - Retail roaming revenue per SMS in the WB

The regional average retail revenue/SMS while roaming in the EEA in 2021 was 11 times higher than for the same service within the WB region. By far the lowest retail revenues/SMS sent are in Albania and the highest in Kosovo*. Bosnia and Herzegovina, Montenegro and North Macedonia even increased the actual retail roaming revenue/SMS compared to the previous year.

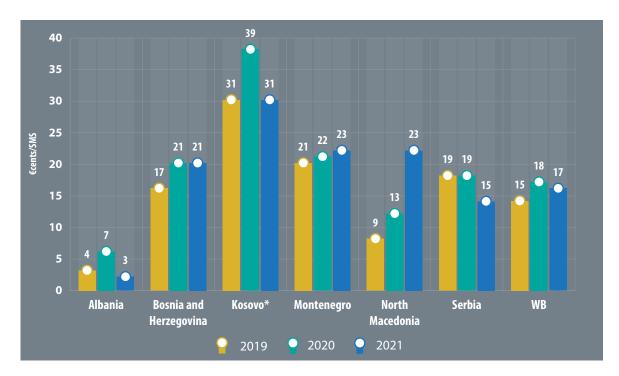


Figure 24 - Retail roaming revenue per SMS in the EEA

2.3. RETAIL ROAMING DATA REVENUES

The average retail revenue/GB of data traffic generated by WB users roaming within the region increased in 2021 compared to 2019 and 2020. That was driven only by significant decrease of the portion of Montenegrin traffic, by far the cheapest in the region, in the total regional roaming data traffic (MNE roamers used to generate up to 90% of the regional volumes in 2019-2020 and then dropped to 40% in 2021). Huge decrease was reported in all other economies. The biggest price drop in the 2019-2021 period was evidenced in Albania and North Macedonia (above 90%). Reported revenue/GB in Kosovo* was notably higher than in the other WB economies.

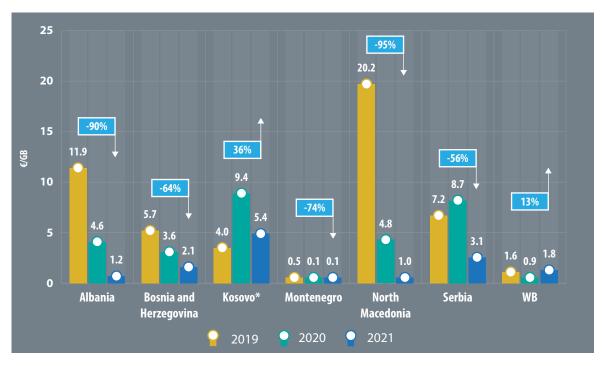


Figure 25 - Retail roaming revenue per GB in the WB

By far the lowest retail revenue/GB of data traffic consumed while roaming in the EEA is in Albania, while the revenues high above the average were registered in Serbia, Montenegro and Bosnia and Herzegovina. All the economies reported a decrease in retail roaming revenue/GB in 2021 vs. 2020. However, the average retail revenue/GB of data traffic while roaming in the EEA, amounting to 27 €/GB, is still 15 times more expensive than the same service within the WB region.

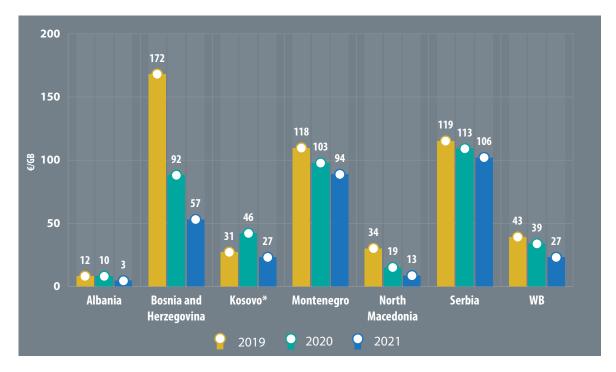


Figure 26 - Retail roaming revenue per GB in the EEA

III WHOLESALE ROAMING REVENUES PER UNIT

MAIN FINDINGS

- The average wholesale revenue/GB in the regional roaming in 2021 was 1.2 €/GB. The average wholesale revenue/GB of data traffic produced by the visitors from EEA countries in 2021 was 4.3 €/GB.
- The difference in wholesale revenues/unit generated by providing other wholesale roaming services to EEA operators and to the operators from other WB economies is not as large as in case of retail revenues. In 2021, the average revenue from voice calls made was 8 €cents/min for EEA vs. 3 €cents/min for WB operators; from messaging 1.6 €cents/SMS vs. 0.5 €cents/SMS.

3.1. WHOLESALE ROAMING VOICE REVENUES

WB wholesale revenue/minute generated by roaming users from other WB economies has been continuously decreasing during the implementation of RRA. The lowest voice wholesale revenue/minute in intra-WB roaming was registered in Bosnia and Herzegovina (1 €cent/min), while these charges fell below 4 €cents in all WB economies in 2021, yielding the regional average of 3 €cents/min.

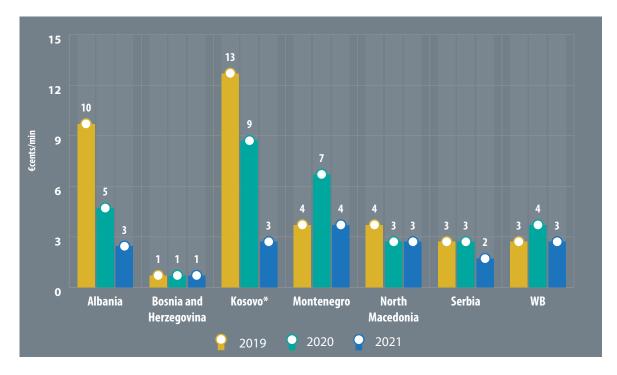


Figure 27 - Wholesale roaming revenue per minute from the WB

Wholesale revenue/minute generated by EEA mobile subscribers while using roaming voice services in the WB region increased slightly during 2021, resulting in 8 €cents/min as the average charge.

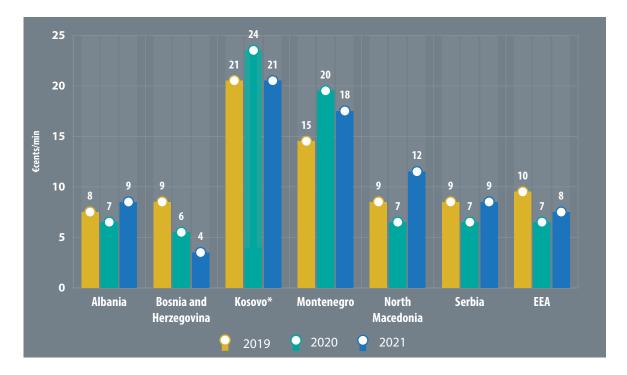


Figure 28 - Wholesale roaming revenues per minute from the EEA

3.2. WHOLESALE ROAMING SMS REVENUES

Wholesale revenues/SMS sent by WB users roaming in other WB economies have been significantly reduced after the implementation of RLAH regime. These charges fell below 1 €cent in all of the WB economies, resulting in a regional average of 0.5 €cents/SMS.

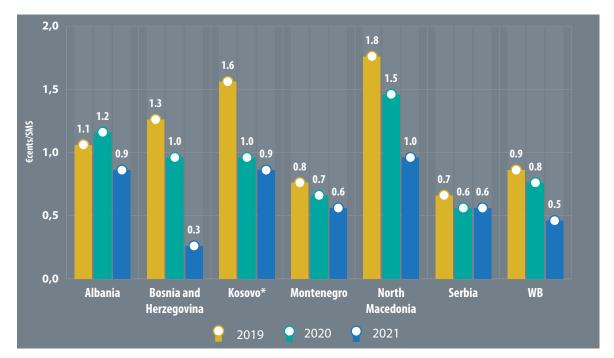
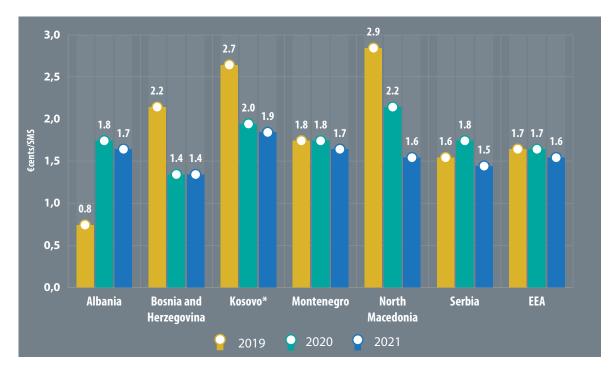




Figure 29 - Wholesale roaming revenue per SMS from the WB



WB wholesale revenues/SMS sent by EEA roaming users while using roaming voice services in the WB have been moderately reduced in 2021, resulting in a regional average of 1.6 €cents/SMS.

Figure 30 - Wholesale roaming revenue per SMS from the EEA

3.3. WHOLESALE ROAMING DATA REVENUES

Wholesale revenues/GB of data traffic generated by WB users roaming in other WB economies were further reduced in all of the economies except Montenegro and Serbia. These two economies, which accounted for 77% of total inbound data traffic within the intra-WB roaming in 2021, drove the increase of total regional average to 1.2 €/GB.

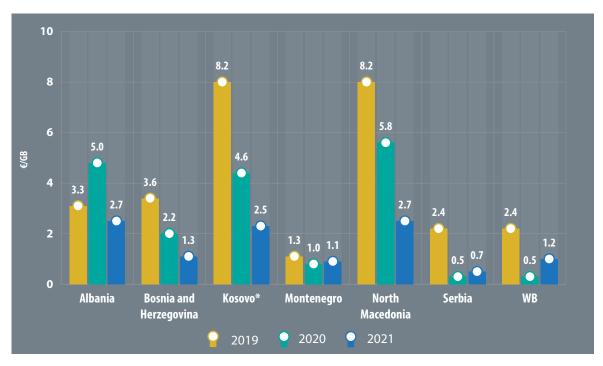


Figure 31 - Wholesale roaming revenue per GB from the WB

Wholesale revenues/GB of data traffic generated by EEA mobile subscribers while roaming in the WB region have been further reduced during 2021, resulting in an average of 4.3 €/GB.

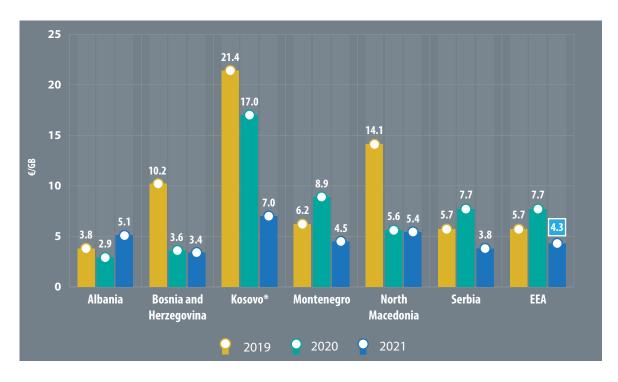


Figure 32 - Wholesale roaming revenue per GB from the EEA

IV WHOLESALE ROAMING COSTS AND MOBILE TERMINATION RATES

MAIN FINDINGS

The gap between the wholesale costs/unit, generated by using roaming services in the EEA and in other WB economies in 2021, is smaller in SMS and data segment than in the voice (due to high international mobile termination rates between the WB and EEA). The average wholesale cost of voice calls made was 27 €cents/min paid to the EEA operators vs. 3 €cents/min to the WB wholesale roaming partners; average SMS cost in the EEA was 1.2 €cents/SMS vs. 0.8 €cents/SMS; data cost was 5.4 €/GB in the EEA vs. 1.9 €/GB in the WB region.

4.1. WHOLESALE ROAMING VOICE COSTS

Wholesale costs generated by WB users while using roaming voice services within the region are being continuously reduced following the full implementation of RRA. The lowest voice wholesale cost/minute in intra-WB roaming in 2021 was registered in Montenegro and Bosnia and Herzegovina, with regional average cost of 3 €cents/min.

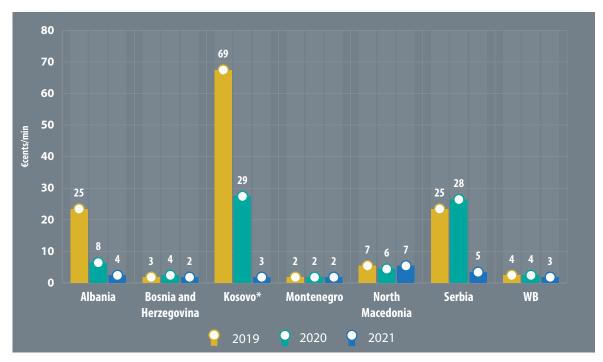


Figure 33 - Wholesale roaming voice costs per minute in the WB

WESTERN BALKANS ROAMING REPORT 2022

All of the WB economies, except Kosovo*, experienced an increase in wholesale roaming voice costs generated by WB users while using roaming voice services in the EEA in 2021. The average wholesale cost/ minute for roaming in the EEA in 2021 was 27 €cents/min, which is 9 times higher than in intra-WB roaming. This is attributable to high MTRs for international traffic between WB and EEA operators.

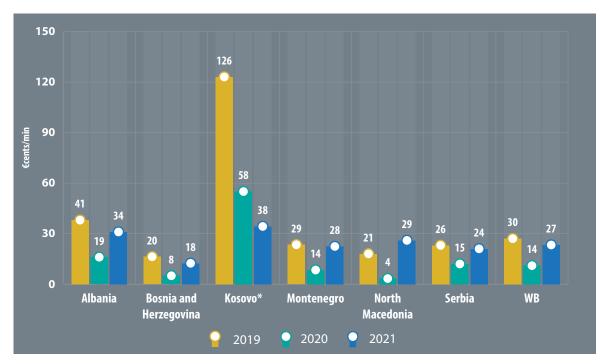


Figure 34 - Wholesale roaming voice costs per minute in the EEA

4.2. WHOLESALE ROAMING SMS COSTS

Following the full implementation of RRA, wholesale SMS costs, generated by WB users while roaming in the region, are further reduced in all of the economies, except in Montenegro where significant increase was registered. Montenegro, being accountable for roughly half of the regional outbound SMS traffic, caused lower regional average cost in 2020. Following this, the average regional cost is slightly increased for 2021 as well.

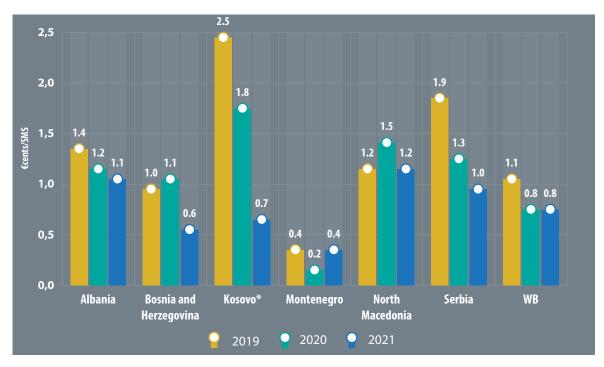


Figure 35 - Wholesale roaming costs per SMS in the WB

The average wholesale costs/SMS sent by WB mobile subscribers while roaming in the EEA in 2021 remained unchanged. Three of the economies reported increased costs (Albania, Bosnia and Herzegovina and North Macedonia), while in the other three the costs decreased compared to 2020.

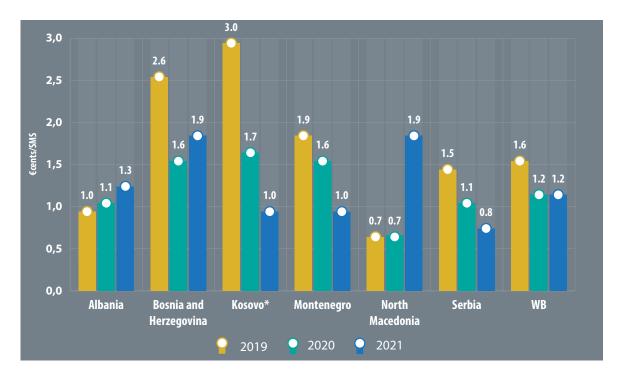


Figure 36 - Wholesale roaming costs per SMS in the EEA

4.3. WHOLESALE ROAMING DATA COSTS

Following the full implementation of RRA, wholesale data costs generated by WB users while roaming within the region are further reduced in all of the economies, except Montenegro which reported a significant increase. Montenegro, being accountable for about 90% of the regional outbound data traffic in 2020, influenced the increase of the regional average in 2021 to the level of $1.9 \notin$ /GB.

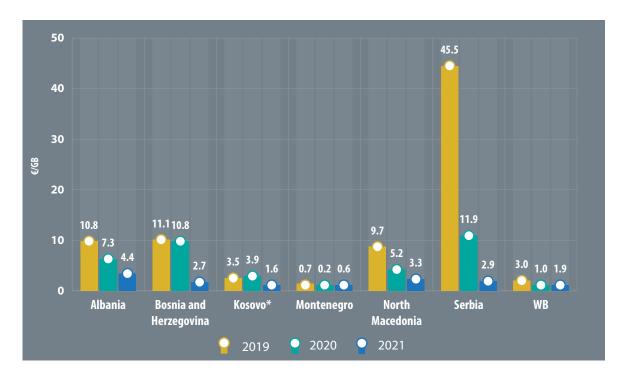


Figure 37 - Wholesale roaming costs per GB in the WB

All WB economies reported reduced wholesale costs per GB of data traffic generated by WB roamers while using data services in the EEA in 2021, except Montenegro and North Macedonia. The regional average wholesale cost/GB has been decreased to the level of 5.4 €/GB.

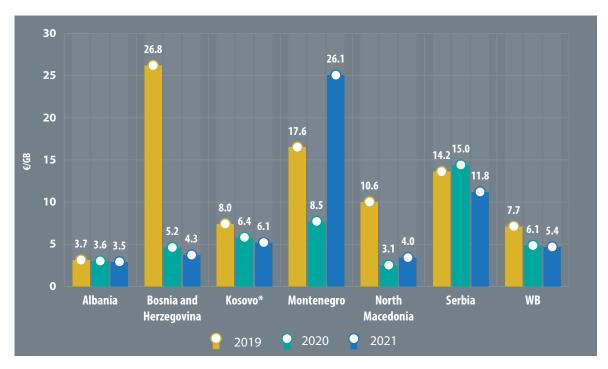


Figure 38- Wholesale roaming costs per GB in the EEA

4.4. MOBILE TERMINATION RATES

The regulated maximum mobile termination rate of roaming calls originated and terminated in the WB region has been set at 0.016 €/min since 1 July 2021.

Reported average mobile termination rate for roaming calls, charged to EEA operators by WB operators in 2021, ranged from 0.258 €/min in Montenegro to 0.33 €/min in Kosovo*.

CONCLUSIONS

The RRA, with roaming free Western Balkans from 1 July 2021 as a final milestone, proved to be a great success story that was warmly embraced by the citizens all over the region. The consumption of all types of roaming traffic has significantly increased in the past 3 years, with 50% growth of total voice volumes and more than doubled data roaming traffic. The impact of RLAH alone is reflected in an increase of call duration per user in H2 2021 vs. H1 2021 from 45% in Kosovo* to as much as 237% in Serbia. In the same reference period, data consumption/user grew from 62% in Albania up to 459% in Serbia.

However, traffic volumes generated by WB users roaming in the EEA in 2021 were well behind the usage registered under the umbrella of RRA. An average WB user made approximately 8 times longer voice calls and generated 7 times more data traffic while roaming in the region in 2021 compared to the WB user that roamed across the EEA footprint.

The difference between wholesale prices for roaming in the EEA and roaming in the region is not as large as in the case of retail tariffs. The average wholesale fee/GB of data traffic paid by EEA operators to their WB roaming partners in 2021 was $4.3 \notin$ /GB, while WB operators paid an average of $5.4 \notin$ /GB for the counter service.

High price sensitivity of WB customers, confirmed during the implementation of RRA and in case of few attractive promotional tariffs for roaming in EEA, provides a lot of opportunities for compensating the negative impact of price reduction. Voice retail and wholesale roaming tariffs remain conditioned with high MTRs for WB-EEA traffic.













